### Milan:

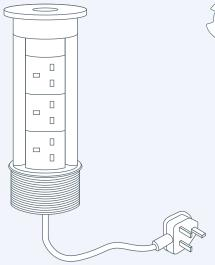
# Pop-Up Socket Range



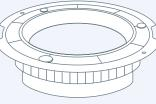
#### Please read carefully before installation

#### What's Included:

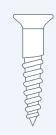
1 x Milan Pop-Up Socket and 170mm Mains Lead with 13A plug fitted



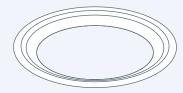
1 x Threaded Shoulder Washer



1 x Bag of Screws



1 x Flush Fit Adaptor Ring



1 x Manufacturers Fitting Instructions



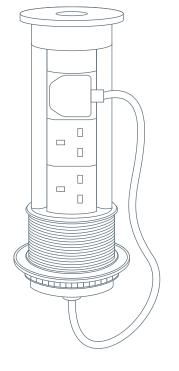
Congratulations on the purchase of your Milan Pop Up Socket, we hope you're pleased with your item and it compliments your installation. Due to it's versatile nature, the Milan can either be hard wired directly to the mains or used as a deluxe extension socket as it's already fitted with a mains plug — please bear in mind that although the Milan is available as a special order to suit other electrical systems, this particular model is designed for the UK 240v 3-Pin Plug system only.

#### Important Information:

- Don't remove protective film from the cover disc until you are sure you're planning to keep the unit.
- Please ensure there is enough space available underneath the unit prior to installation to accommodate the shoulder washer. There must also be enough space for the mains lead (and a data cable on certain models) to run unhindered.
- The unit is designed around worktop thicknesses of between 20mm and 55mm.
- When removing the protective film from the chrome top by hand, do not use any sharp instruments or they will scratch / damage the chrome top.

## inserted at all times, until ready for use.

\*Protect your unit by keeping the plug



#### Returns Procedure:

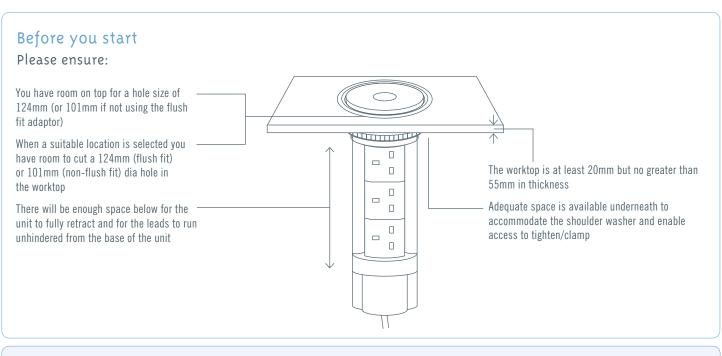
If you are in any way dissatisfied with the unit, then you are welcome to return it. In order to receive a full refund on the cost of the unit itself, please ensure you take the following important steps:

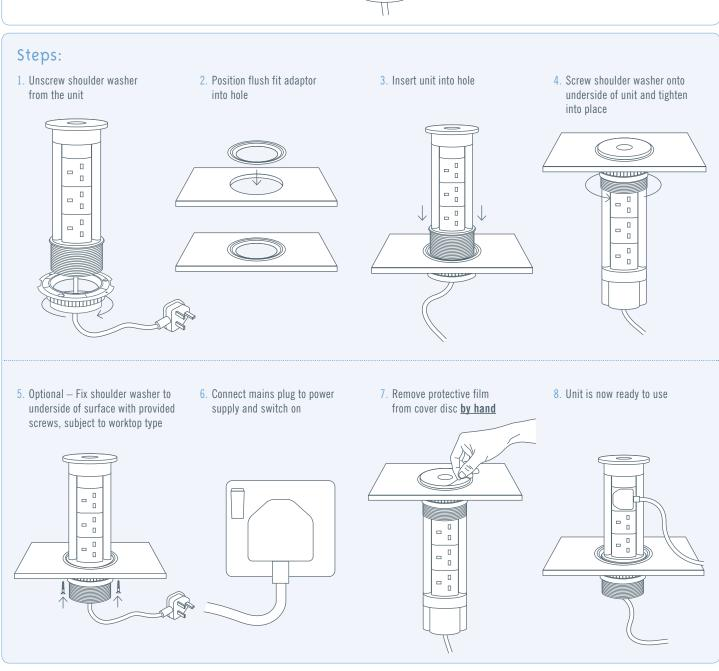
- The unit including shoulder washer and flush fit adaptor are returned, still in the original box and in a saleable / unused condition.
- 2. Please ensure the 3 pin plug is inserted back into one of the sockets, to prevent the unit being scratched by a stray plug. Failure to do this, will likely damage the unit and affect our ability to refund!\*
- 3. The protective film remains in position on top of the chrome top.
- 4. Send the unit back to BPF's Alkerton Oaks Warehouse using an insured, signed for service with all packaging, paperwork along with a cover note explaining why you are returning the unit, this will help speed up the returns process. We can't action any refunds until the unit has been signed for at our warehouse and inspected by our quality control department.

In the unlikely event of a fault occurring within the 12 month guarantee period, please take as many of the steps above as possible, before sending the unit back.

Tel: 0844 7766 800 Fax: 01295 678 999 Email: sales@bpfittings.co.uk www.bpfonline.co.uk

## Installation Guide:





Tel: 0844 7766 800 Fax: 01295 678 999 Email: sales@bpfittings.co.uk www.bpfonline.co.uk